

METHODOLOGY MANAGED FUND

STAR RATINGS

March 2020

What are the Canstar Managed Funds Star Ratings?

Canstar's *Managed Fund Star Ratings* involve a sophisticated and unique ratings methodology that compares both performance and features across managed funds. Canstar Star Ratings represent a shortlist of products, enabling consumers to narrow their search to funds that have been assessed and ranked.

Ratings range from five to one star. Five Star rated products have been assessed as offering outstanding value to consumers.

Eligibility requirements for the Managed Funds Star Ratings

To be eligible for the Canstar Managed Funds Star Ratings, a fund must:

- Have an initial required investment amount equal to or less than \$20,000.
- Be available directly to the consumer, or via direct application.
- Not have an entry fee (or deferred entry fee), initial contribution fee or establishment fee.
- Have a minimum of 5 years of performance history available at time of data handover. However,
 where a fund has been available for less than five years, an indicative rating will be provided for
 funds that have been available for a minimum of three years. In these instances, funds are
 compared against their peers for the period over which they have been available.
- Be open to new investors.
- Have minimum funds under management (FUM) of \$50m.
- Not be hedge fund or an ETF.
- Not be available only via a platform.

Consumer Profiles

Managed Funds are rated across two categories, multi-sector funds and single asset class funds.

Multi-Sector

Multi sector funds receive a rating in one of the four potential profiles based on growth asset allocation. The table below provides an outline of profiles considered.

	Benchmark		
Profile	Growth Asset	Definition	
	Allocation		
Multi-Sector Moderate	21-40%	Multi-Sector Moderate consists of funds that invest in a number of sectors and have between 21% and 40% of their investments exposed to the growth sectors. These are typically defined as equity and property asset classes.	
Multi-Sector Balanced	41% - 60%	Multi-Sector Balanced funds invest in a number of sectors and have 41% to 60% of their assets in growth sectors. These are typically defined as equity and property asset classes.	
Multi-Sector Growth	61%-80%	Multi-Sector Growth funds invest in a number of sectors and have between 61% and 80% of their assets in growth sectors. These are typically defined as equity and property asset classes.	
Multi-Sector Aggressive funds invest in a number of sectors and have over 80 Over 80% Over 80% of their assets in growth sectors. These are typically defined as equity and property asset classes.			
	gstar Category Defir	nitions,	

 $https://corporate.morningstar.com/au/documents/MethodologyDocuments/MethodologyPapers/CategoryDefinitions \\ sAustralia.pdf$

Single Asset Class Funds

Single Asset Class funds receive a rating in one of seven profiles, inclusive of fifteen fund categories. The seven profiles considered are:

- Australian Cash
- Australian Fixed Interest
- Australian Property
- Australian Shares Large Cap
- Australian Shares Mid/Small Cap
- Global Fixed Income & Bonds
- Global Shares Large Cap

The table on the following page provides an outline of the fund categories considered within each profile along with their definitions.

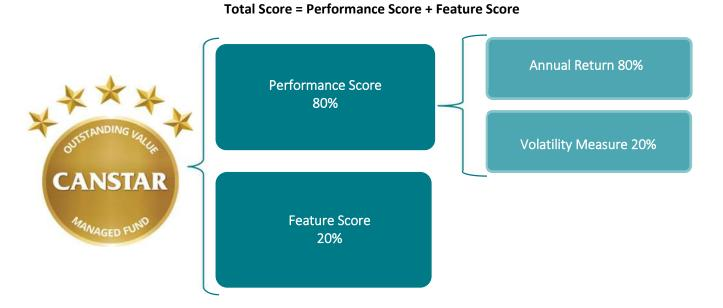
Australian Cash Australian Fixed Interest Investment predominantly in highly liquid securities, such as bank deposits and bank bills. The overall maturity is expected to be less than one year. Exposures to cash/overnight accounts are also included. Australian Short Term Fixed Interest Australian Short Term Fixed Interest Australian Short Term Fixed Interest Investment predominantly in highly liquid securities, such as bank deposits and bank bills. They may also invest in direct fixed interest securities, as well as high quality corporate debt and asset-backed securities, as well as high quality corporate debt and asset-backed securities. They can also use derivatives to hedge and exploit market conditions. The overall maturity is expected to be less than one year. The average credit quality of the fund is typically 'A' or above, as rated by a recognised credit ratings agency. These include government and corporate debt, with terms to maturity generally greater than one year. The average credit quality of the fund is typically 'A -' or above, as rated by a recognised credit ratings agency. Australian Shares – Large Cap The blend style is assigned to portfolios where neither growth-nor value characterised stocks dominate. Equity Australia Large Growth Equity Australia Large Growth Equity Australia Large Growth Australian Shares – Mid/Small Cap Stocks in the bottom 30% of the copitalisation of the Australian equities market are defined as mid/small-cap. Equity Australia Mid/Small Blend Equity Australia Mid/Small Growth	Fund Category	Definition					
Australian Cash deposits and bank bills. The overall maturity is expected to be less than one year. Exposures to cash/overnight accounts are also included. Australian Fixed Interest Investment predominantly in highly liquid securities, such as bank deposits and bank bills. They may also invest in direct fixed interest securities, as well as high quality corporate debt and asset-backed securities. They can also use derivatives to hedge and exploit market conditions. The overall maturity is expected to be less than one year. The average credit quality of the fund is typically "A" or above, as rated by a recognised credit ratings agency. These include government and corporate debt, with terms to maturity generally greater than one year. The average credit quality of the fund is typically "A" or above, as rated by a recognised credit ratings agency. Australian Shares – Large Cap Stocks in the top 70% of the capitalisation of the equities market are defined as large cap. The blend style is assigned to portfolios where neither growth nor value characterised stocks dominate. Equity Australia Large Growth Equity Australia Large Growth Equity Australia Large Value Equity Australia Large Value Equity Australia Large Value Equity Australia Large Value Equity Australia Cap Stocks in the bottom 30% of the capitalisation of the Australian equities market are defined as mid/small cap. Equity Australia Mid/Small Blend The blend style is assigned to portfolios where neither growth rates for earnings, sales, book value, and cash flow). Australian Shares – Mid/Small Cap Stocks in the bottom 30% of the capitalisation of the Australian equities market are defined as mid/small cap. The blend style is assigned to portfolios where neither growth nor value characterised stocks predominate. Growth stocks are generally characterised by high growth expectations (high growth rates for earnings, sales, book value, and cash flow) and high valuations (high price ratios and low divided wilded yields). Most portfolios occus	Australian Cash						
Australian Fixed Interest Investment predominantly in highly liquid securities, such as bank deposits and bank bills. They may also invest in direct fixed interest securities, as well as high quality corporate debt and asset-backed securities. As well as high quality corporate debt and asset-backed securities, as well as high quality corporate debt and asset-backed securities. They can also use derivatives to hedge and exploit market conditions. The overall maturity is expected to be less than one year. The average credit quality of the fund is typically 'A' or above, as rated by a recognised credit ratings agency. Australian Bond Australian Bond These include government and corporate debt, with terms to maturity generally greater than one year. The average credit quality of the fund is typically 'A -' or above, as rated by a recognised credit ratings agency. Australian Shares – Large Cap Stocks in the top 70% of the capitalisation of the equities market are defined as large cap. Equity Australia Large Blend The blend style is assigned to portfolios where neither growth- nor value characterised stocks dominate. Generally characterised by high growth expectations (high growth rates for earnings, sales, book value, and cash flow) and high valuations (high price ratios and low dividend yields). Many portfolios focus on companies in rapidly expanding industries. Value is generally characterised by low stock valuations (low price ratios and high dividend yields) and low growth rates (low growth rates for earnings, sales, book value, and cash flow). Australian Shares – Mid/Small Cap Equity Australia Mid/Small Blend The blend style is assigned to portfolios where neither growth- nor value characterised stocks predominate. Growth stocks are generally characterised by high growth expectations (high growth rates for earnings, sales, book value, and cash flow) and high valuations (high price ratios and low dividend yields). Most portfolios focus on companies in rapidly expanding		Investment predominantly in highly liquid securities, such as bank					
Australian Short Term Fixed Interest Australian Short Term Fixed Inte	Australian Cook	deposits and bank bills. The overall maturity is expected to be less					
Australian Fixed Interest Investment predominantly in highly liquid securities, such as bank deposits and bank bills. They may also invest in direct fixed interest securities, as well as high quality corporate debt and asset-backed securities. They can also use derivatives to hedge and exploit market conditions. The overall maturity is expected to be less than one year. The average credit quality of the fund is typically 'A' or above, as rated by a recognised credit ratings agency. Australian Bond Australian Shares – Large Cap Stocks in the top 70% of the capitalisation of the equities market are defined as large cap. Equity Australia Large Blend Equity Australia Large Growth Equity Australia Large Growth Equity Australia Large Value The blend style is assigned to portfolios where neither growth-nor valuations (high price ratios and low dividend yields). Many portfolios focus on companies in rapidly expanding industries. Value is generally characterised by low stock valuations (low price ratios and high dividend yields) and low growth rates (low growth rates for earnings, sales, book value, and cash flow). Australian Shares – Mid/Small Cap Stocks in the bottom 30% of the capitalisation of the Australian equities market are defined as mid/small-cap. The blend style is assigned to portfolios where neither growth-nor value characterised stocks predominate. Growth stocks are generally characterised by high growth expectations (high growth expectations (high growth rates for earnings, sales, book value, and cash flow). Australian Shares – Mid/Small Blend The blend style is assigned to portfolios where neither growth-nor value characterised stocks predominate. Growth stocks are generally characterised by high growth expectations (high growth rates for earnings, sales, book value, and cash flow) and high valuations (high price ratios and low dividend yie	Australian Cash	than one year. Exposures to cash/overnight accounts are also					
Australian Short Term Fixed Interest securities, as well as high quality corporate debt and asset-backed securities, as well as high quality corporate debt and asset-backed securities. They can also use derivatives to hedge and exploit market conditions. The overall maturity is expected to be less than one year. The average credit quality of the fund is typically 'A' or above, as rated by a recognised credit ratings agency. Australian Bond are companied to the fund is typically the fund is typically the fund is typically to the fund is typically 'A' or above, as rated by a recognised credit ratings agency. Australian Shares – Large Cap Stocks in the top 70% of the capitalisation of the equities market are defined as large cap. The blend style is assigned to portfolios where neither growth-nor value characterised stocks dominate. Generally characterised by high growth expectations (high growth rates for earnings, sales, book value, and cash flow) and high valuations (high price ratios and low dividend yields). Many portfolios focus on companies in rapidly expanding industries. Value is generally characterised by low stock valuations (low price ratios and high dividend yields) and low growth rates for earnings, sales, book value, and cash flow). Australian Shares – Mid/Small Cap Stocks in the bottom 30% of the capitalisation of the Australian equities market are defined as mid/small-cap. The blend style is assigned to portfolios where neither growth-nor value characterised stocks predominate. Growth stocks are generally characterised by high growth expectations (high growth rates for earnings, sales, book value, and cash flow) and high valuations (high price ratios and low dividend yields). Most portfolios focus on companies in rapidly expanding		included.					
Australian Short Term Fixed Interest securities, as well as high quality corporate debt and asset-backed securities. They can also use derivatives to hedge and exploit market conditions. The overall maturity is expected to be less than one year. The average credit quality of the fund is typically 'A' or above, as rated by a recognised credit ratings agency. These include government and corporate debt, with terms to maturity generally greater than one year. The average credit quality of the fund is typically 'A' or above, as rated by a recognised credit ratings agency. Australian Shares – Large Cap Stocks in the top 70% of the capitalisation of the equities market are defined as large cap. The blend style is assigned to portfolios where neither growth- nor value characterised by high growth expectations (high growth rates for earnings, sales, book value, and cash flow) and high valuations (high price ratios and low dividend yields). Many portfolios focus on companies in rapidly expanding industries. Value is generally characterised by low stock valuations (low price ratios and high dividend yields) and low growth rates (low growth rates for earnings, sales, book value, and cash flow). Australian Shares – Mid/Small Cap Stocks in the bottom 30% of the capitalisation of the Australian equities market are defined as mid/small-cap. The blend style is assigned to portfolios where neither growth- nor value characterised stocks predominate. Growth stocks are generally characterised by high growth expectations (high growth rates for earnings, sales, book value, and cash flow) and high valuations (high price ratios and low dividend yields). Most portfolios focus on companies in rapidly expanding	Australian Fixed Interest						
Australian Short Term Fixed Interest securities, as well as high quality corporate debt and asset-backed securities. They can also use derivatives to hedge and exploit market conditions. The overall maturity is expected to be less than one year. The average credit quality of the fund is typically 'A' or above, as rated by a recognised credit ratings agency. These include government and corporate debt, with terms to maturity generally greater than one year. The average credit quality of the fund is typically 'A-' or above, as rated by a recognised credit ratings agency. Australian Shares — Large Cap Stocks in the top 70% of the capitalisation of the equities market are defined as large cap. The blend style is assigned to portfolios where neither growth- nor value characterised by high growth expectations (high growth rates for earnings, sales, book value, and cash flow) and high valuations (high price ratios and low dividend yields). Many portfolios focus on companies in rapidly expanding industries. Value is generally characterised by low stock valuations (low price ratios and high dividend yields) and low growth rates (low growth rates for earnings, sales, book value, and cash flow). Australian Shares — Mid/Small Cap Stocks in the bottom 30% of the capitalisation of the Australian equities market are defined as mid/small-cap. The blend style is assigned to portfolios where neither growth- nor value characterised stocks predominate. Growth stocks are generally characterised by high growth expectations (high growth rates for earnings, sales, book value, and cash flow) and high valuations (high price ratios and low dividend yields). Most portfolios focus on companies in rapidly expanding		Investment predominantly in highly liquid securities, such as bank					
Australian Short Term Fixed Interest Securities. They can also use derivatives to hedge and exploit market conditions. The overall maturity is expected to be less than one year. The average credit quality of the fund is typically 'A' or above, as rated by a recognised credit ratings agency. These include government and corporate debt, with terms to maturity generally greater than one year. The average credit quality of the fund is typically 'A -' or above, as rated by a recognised credit ratings agency. Australian Shares - Large Cap		deposits and bank bills. They may also invest in direct fixed interest					
market conditions. The overall maturity is expected to be less than one year. The average credit quality of the fund is typically 'A' or above, as rated by a recognised credit ratings agency. These include government and corporate debt, with terms to maturity generally greater than one year. The average credit quality of the fund is typically 'A –' or above, as rated by a recognised credit ratings agency. Australian Shares – Large Cap Stocks in the top 70% of the capitalisation of the equities market are defined as large cap. Equity Australia Large Blend Equity Australia Large Growth Equity Australia Large Growth Equity Australia Large Growth Equity Australia Large Value Equity Australia Large Value Equity Australia Large Value Equity Australia Mid/Small Cap Stocks in the bottom 30% of the capitalisation of the Australian equities market are defined as market are are defined as market are are defined as market are are are are all to a market are are are are are a market are are are a market are are are a market are a market are are a market are a market are a market are are a market are		securities, as well as high quality corporate debt and asset-backed					
one year. The average credit quality of the fund is typically 'A' or above, as rated by a recognised credit ratings agency. These include government and corporate debt, with terms to maturity generally greater than one year. The average credit quality of the fund is typically 'A-' or above, as rated by a recognised credit ratings agency. Australian Shares – Large Cap Stocks in the top 70% of the capitalisation of the equities market are defined as large cap. The blend style is assigned to portfolios where neither growth-nor value characterised stocks dominate. Generally characterised by high growth expectations (high growth rates for earnings, sales, book value, and cash flow) and high valuations (high price ratios and low dividend yields). Many portfolios focus on companies in rapidly expanding industries. Value is generally characterised by low stock valuations (low price ratios and high dividend yields) and low growth rates (low growth rates for earnings, sales, book value, and cash flow). Australian Shares – Mid/Small Cap Stocks in the bottom 30% of the capitalisation of the Australian equities market are defined as mid/small-cap. The blend style is assigned to portfolios where neither growth- nor value characterised stocks predominate. Growth stocks are generally characterised by high growth expectations (high growth rates for earnings, sales, book value, and cash flow) and high valuations (high price ratios and low dividend yields). Most portfolios focus on companies in rapidly expanding	Australian Short Term Fixed Interest	securities. They can also use derivatives to hedge and exploit					
Australian Bond Australian Shares – Large Cap Stocks in the top 70% of the capitalisation of the equities market are defined as large cap. The blend style is assigned to portfolios where neither growth- nor value characterised by high growth expectations (high protestions and high dividend yields). Most portfolios where neither growth- nor value is generally characterised by low stock valuations (low price ratios and high dividend yields) and low growth rates (low growth rates for earnings, sales, book value, and cash flow) and high valuations (high dividend yields) and low growth rates (low growth rates for earnings, sales, book value, and cash flow). Australian Shares – Mid/Small Cap Stocks in the bottom 30% of the capitalisation of the Australian equities market are defined as mid/small-cap. The blend style is assigned to portfolios where neither growth- nor value characterised stocks predominate. Growth stocks are generally characterised by high growth expectations (high growth rates for earnings, sales, book value, and cash flow) and bigh valuations (high price ratios and low dividend yields) and low growth rates (low growth rates for earnings, sales, book value, and cash flow). Australian Shares – Mid/Small Blend Fequity Australia Mid/Small Blend The blend style is assigned to portfolios where neither growth- nor value characterised stocks predominate. Growth stocks are generally characterised by high growth expectations (high growth rates for earnings, sales, book value, and cash flow) and high valuations (high price ratios and low dividend yields). Most portfolios focus on companies in rapidly expanding		market conditions. The overall maturity is expected to be less than					
Australian Bond Australian Bond Australian Bond Australian Bond Australian Shares – Large Cap Stocks in the top 70% of the capitalisation of the equities market are defined as large cap. Equity Australia Large Blend Equity Australia Large Growth Equity Australia Large Growth Equity Australia Large Value Equity Australia Large Value Equity Australia Large Value Equity Australia Large Value Equity Australia Large Walue Equity Australia Large Value Equity Australia Cap Stocks in the bottom 30% of the capitalisation of the Australian equities market are defined as mid/small-cap. The blend style is assigned to portfolios where neither growth- nor value characterised stocks predominate. Growth stocks are generally characterised by high growth rates for earnings, sales, book value, and cash flow). Equity Australia Mid/Small Blend Equity Australia Mid/Small Growth Equity Aust		one year. The average credit quality of the fund is typically 'A' or					
Australian Bond are cognised credit ratings agency. Australian Shares — Large Cap Stocks in the top 70% of the capitalisation of the equities market are defined as large cap. Equity Australia Large Blend are fermings, sales, book value, and cash flow). Equity Australia Large Value ratios and high dividend yields) and low growth rates (low growth rates for earnings, sales, book value, and cash flow). Australian Shares — Mid/Small Blend rates for earnings, sales, book value, and cash flow). Australia Large Value ratios and high dividend yields) and low growth rates (low growth rates for earnings, sales, book value, and cash flow). Australian Shares — Mid/Small Cap Stocks in the bottom 30% of the capitalisation of the Australian equities market are defined as mid/small-cap. The blend style is assigned to portfolios where neither growth- nor value characterised stocks predominate. Growth stocks are generally characterised by high growth expectations (high growth rates for earnings, sales, book value, and cash flow). Equity Australia Mid/Small Blend are generally characterised by high growth expectations (high growth rates for earnings, sales, book value, and cash flow). Australian Shares — Mid/Small Blend are generally characterised by high growth expectations (high growth rates for earnings, sales, book value, and cash flow) and high valuations (high price ratios and low dividend yields). Most portfolios focus on companies in rapidly expanding		above, as rated by a recognised credit ratings agency.					
Australian Bond quality of the fund is typically 'A –' or above, as rated by a recognised credit ratings agency. Australian Shares – Large Cap Stocks in the top 70% of the capitalisation of the equities market are defined as large cap. Equity Australia Large Blend Equity Australia Large Growth Equity Australia Large Growth Equity Australia Large Growth Equity Australia Large Value Equity Australia Cap Stocks in the bottom 30% of the capitalisation of the Australian equities market are defined as mid/small-cap. The blend style is assigned to portfolios where neither growth- nor value characterised by ligh growth expectations (high growth expectations (high price ratios and low dividend yields). Many portfolios focus on companies in rapidly expanding industries. Value is generally characterised by low stock valuations (low price ratios and high dividend yields) and low growth rates (low growth rates for earnings, sales, book value, and cash flow). Australian Shares – Mid/Small Cap Stocks in the bottom 30% of the capitalisation of the Australian equities market are defined as mid/small-cap. The blend style is assigned to portfolios where neither growth- nor value characterised stocks predominate. Growth stocks are generally characterised by high growth expectations (high growth rates for earnings, sales, book value, and cash flow) and high valuations (high price ratios and low dividend yields). Most portfolios focus on companies in rapidly expanding		These include government and corporate debt, with terms to					
Australian Shares – Large Cap Stocks in the top 70% of the capitalisation of the equities market are defined as large cap. Equity Australia Large Blend Equity Australia Large Growth Equity Australia Large Growth Equity Australia Large Value Equity Australia Large Value Equity Australia Large Value Equity Australia Large Value Equity Australia Shares – Mid/Small Cap Stocks in the bottom 30% of the capitalisation of the Australian equities market are defined as mid/small-cap. The blend style is assigned to portfolios where neither growth-nor value characterised by high growth expectations (high growth rates for earnings, sales, book value, and cash flow) and high valuations (high price ratios and low dividend yields). Many portfolios focus on companies in rapidly expanding industries. Value is generally characterised by low stock valuations (low price ratios and high dividend yields) and low growth rates (low growth rates for earnings, sales, book value, and cash flow). Australian Shares – Mid/Small Cap Stocks in the bottom 30% of the capitalisation of the Australian equities market are defined as mid/small-cap. The blend style is assigned to portfolios where neither growth-nor value characterised stocks predominate. Growth stocks are generally characterised by high growth expectations (high growth rates for earnings, sales, book value, and cash flow) and high valuations (high price ratios and low dividend yields). Most portfolios focus on companies in rapidly expanding		maturity generally greater than one year. The average credit					
Stocks in the top 70% of the capitalisation of the equities market are defined as large cap. Equity Australia Large Blend Equity Australia Large Growth Equity Australia Large Growth Equity Australia Large Growth Equity Australia Large Growth Equity Australia Large Walue Equity Australia Large Value Equity Australia Large Value Equity Australia Day of the capitalisation of the Australian equities market are defined as mid/small-cap. Equity Australia Mid/Small Blend Equity Australia Mid/Small Growth Equity Equities market are defined as mid/small-cap. Equity Australia Mid/Small Blend Equity Australia Mid/Small Growth Equity Equities market are defined as mid/small Growth Equity Equities market	Australian Bond	quality of the fund is typically 'A –' or above, as rated by a					
Equity Australia Large Blend Equity Australia Large Growth Equity Australia Large Growth Equity Australia Large Walue Equity Australia Large Walue Equity Australia Large Walue Equity Australia Large Walue Equity Australia Large Value Equity Australia Large Value Equity Australia Large Value Equity Australia Mid/Small Blend Equity Australia Mid/Small Growth Equity Australia Mid/Small Equity Australia Equity Australia Eage Value Equity Australia Eage Value Equity Australia Mid Eage Equit		recognised credit ratings agency.					
Equity Australia Large Blend The blend style is assigned to portfolios where neither growth-nor value characterised stocks dominate. Generally characterised by high growth expectations (high growth rates for earnings, sales, book value, and cash flow) and high valuations (high price ratios and low dividend yields). Many portfolios focus on companies in rapidly expanding industries. Value is generally characterised by low stock valuations (low price ratios and high dividend yields) and low growth rates (low growth rates for earnings, sales, book value, and cash flow). Australian Shares – Mid/Small Cap Stocks in the bottom 30% of the capitalisation of the Australian equities market are defined as mid/small-cap. Equity Australia Mid/Small Blend Equity Australia Mid/Small Blend Free blend style is assigned to portfolios where neither growth-nor value characterised stocks predominate. Growth stocks are generally characterised by high growth expectations (high growth rates for earnings, sales, book value, and cash flow) and high valuations (high price ratios and low dividend yields). Most portfolios focus on companies in rapidly expanding	Australian Shares – Large Cap						
Equity Australia Large Blend Value characterised stocks dominate. Generally characterised by high growth expectations (high growth rates for earnings, sales, book value, and cash flow) and high valuations (high price ratios and low dividend yields). Many portfolios focus on companies in rapidly expanding industries. Value is generally characterised by low stock valuations (low price ratios and high dividend yields) and low growth rates (low growth rates for earnings, sales, book value, and cash flow). Australian Shares – Mid/Small Cap Stocks in the bottom 30% of the capitalisation of the Australian equities market are defined as mid/small-cap. The blend style is assigned to portfolios where neither growth- nor value characterised stocks predominate. Growth stocks are generally characterised by high growth expectations (high growth rates for earnings, sales, book value, and cash flow) and high valuations (high price ratios and low dividend yields). Most portfolios focus on companies in rapidly expanding	Stocks in the top 70% of the capitalisation of the e	quities market are defined as large cap.					
Equity Australia Large Growth Equity Australia Large Growth Equity Australia Large Growth Equity Australia Large Growth Equity Australia Large Walue Equity Australia Large Value Equity Australia Mid/Small Blend Equity Australia Mid/Small Blend Equity Australia Mid/Small Growth Equity Australia Mid/Small Equity Expanding Equity Australia Equity Australia Equity Expanding Equity Australia Equity Australia Equity Expanding Equity Australia Equity Australia Equity Expanding Equity A	Equity Australia Large Pland	The blend style is assigned to portfolios where neither growth- nor					
Equity Australia Large Growth Equity Australia Large Growth Equity Australia Large Growth Equity Australia Large Value Equity Australia Large Value Equity Australia Large Value Equity Australia Large Value Equity Australia Shares – Mid/Small Cap Stocks in the bottom 30% of the capitalisation of the Australian equities market are defined as mid/small-cap. The blend style is assigned to portfolios where neither growth-nor value characterised stocks predominate. Growth stocks are generally characterised by high growth expectations (high growth rates for earnings, sales, book value, and cash flow) and high valuations (high price ratios and low dividend yields). Most portfolios focus on companies in rapidly expanding	Equity Australia Large Bieriu	value characterised stocks dominate.					
Equity Australia Large Growth valuations (high price ratios and low dividend yields). Many portfolios focus on companies in rapidly expanding industries. Value is generally characterised by low stock valuations (low price ratios and high dividend yields) and low growth rates (low growth rates for earnings, sales, book value, and cash flow). Australian Shares – Mid/Small Cap Stocks in the bottom 30% of the capitalisation of the Australian equities market are defined as mid/small-cap. The blend style is assigned to portfolios where neither growth- nor value characterised stocks predominate. Growth stocks are generally characterised by high growth expectations (high growth rates for earnings, sales, book value, and cash flow) and high valuations (high price ratios and low dividend yields). Most portfolios focus on companies in rapidly expanding		Generally characterised by high growth expectations (high growth					
valuations (high price ratios and low dividend yields). Many portfolios focus on companies in rapidly expanding industries. Value is generally characterised by low stock valuations (low price ratios and high dividend yields) and low growth rates (low growth rates for earnings, sales, book value, and cash flow). Australian Shares – Mid/Small Cap Stocks in the bottom 30% of the capitalisation of the Australian equities market are defined as mid/small-cap. The blend style is assigned to portfolios where neither growth- nor value characterised stocks predominate. Growth stocks are generally characterised by high growth expectations (high growth rates for earnings, sales, book value, and cash flow) and high valuations (high price ratios and low dividend yields). Most portfolios focus on companies in rapidly expanding	Equity Australia Large Growth	rates for earnings, sales, book value, and cash flow) and high					
Value is generally characterised by low stock valuations (low price ratios and high dividend yields) and low growth rates (low growth rates for earnings, sales, book value, and cash flow). Australian Shares – Mid/Small Cap Stocks in the bottom 30% of the capitalisation of the Australian equities market are defined as mid/small-cap. The blend style is assigned to portfolios where neither growth- nor value characterised stocks predominate. Growth stocks are generally characterised by high growth expectations (high growth rates for earnings, sales, book value, and cash flow) and high valuations (high price ratios and low dividend yields). Most portfolios focus on companies in rapidly expanding	Equity Australia Large Growth	valuations (high price ratios and low dividend yields). Many					
Equity Australia Large Value ratios and high dividend yields) and low growth rates (low growth rates for earnings, sales, book value, and cash flow). Australian Shares – Mid/Small Cap Stocks in the bottom 30% of the capitalisation of the Australian equities market are defined as mid/small-cap. The blend style is assigned to portfolios where neither growth- nor value characterised stocks predominate. Growth stocks are generally characterised by high growth expectations (high growth rates for earnings, sales, book value, and cash flow) and high valuations (high price ratios and low dividend yields). Most portfolios focus on companies in rapidly expanding		portfolios focus on companies in rapidly expanding industries.					
rates for earnings, sales, book value, and cash flow). Australian Shares – Mid/Small Cap Stocks in the bottom 30% of the capitalisation of the Australian equities market are defined as mid/small-cap. The blend style is assigned to portfolios where neither growth- nor value characterised stocks predominate. Growth stocks are generally characterised by high growth expectations (high growth rates for earnings, sales, book value, and cash flow) and high valuations (high price ratios and low dividend yields). Most portfolios focus on companies in rapidly expanding		Value is generally characterised by low stock valuations (low price					
Australian Shares – Mid/Small Cap Stocks in the bottom 30% of the capitalisation of the Australian equities market are defined as mid/small-cap. Equity Australia Mid/Small Blend The blend style is assigned to portfolios where neither growth- nor value characterised stocks predominate. Growth stocks are generally characterised by high growth expectations (high growth rates for earnings, sales, book value, and cash flow) and high valuations (high price ratios and low dividend yields). Most portfolios focus on companies in rapidly expanding	Equity Australia Large Value	ratios and high dividend yields) and low growth rates (low growth					
Stocks in the bottom 30% of the capitalisation of the Australian equities market are defined as mid/small-cap. The blend style is assigned to portfolios where neither growth- nor value characterised stocks predominate. Growth stocks are generally characterised by high growth expectations (high growth rates for earnings, sales, book value, and cash flow) and high valuations (high price ratios and low dividend yields). Most portfolios focus on companies in rapidly expanding		rates for earnings, sales, book value, and cash flow).					
Equity Australia Mid/Small Blend The blend style is assigned to portfolios where neither growth- nor value characterised stocks predominate. Growth stocks are generally characterised by high growth expectations (high growth rates for earnings, sales, book value, and cash flow) and high valuations (high price ratios and low dividend yields). Most portfolios focus on companies in rapidly expanding	Australian Shares – Mid/Small Cap						
Equity Australia Mid/Small Blend value characterised stocks predominate. Growth stocks are generally characterised by high growth expectations (high growth rates for earnings, sales, book value, and cash flow) and high valuations (high price ratios and low dividend yields). Most portfolios focus on companies in rapidly expanding	Stocks in the bottom 30% of the capitalisation of t	he Australian equities market are defined as mid/small-cap.					
value characterised stocks predominate. Growth stocks are generally characterised by high growth expectations (high growth rates for earnings, sales, book value, and Equity Australia Mid/Small Growth cash flow) and high valuations (high price ratios and low dividend yields). Most portfolios focus on companies in rapidly expanding	Equity Australia Mid/Small Bland	The blend style is assigned to portfolios where neither growth- nor					
expectations (high growth rates for earnings, sales, book value, and Equity Australia Mid/Small Growth cash flow) and high valuations (high price ratios and low dividend yields). Most portfolios focus on companies in rapidly expanding	Equity Australia (VIIIU/ SITIAI) DIETIU	value characterised stocks predominate.					
Equity Australia Mid/Small Growth cash flow) and high valuations (high price ratios and low dividend yields). Most portfolios focus on companies in rapidly expanding		Growth stocks are generally characterised by high growth					
yields). Most portfolios focus on companies in rapidly expanding		expectations (high growth rates for earnings, sales, book value, and					
	Equity Australia Mid/Small Growth	cash flow) and high valuations (high price ratios and low dividend					
		yields). Most portfolios focus on companies in rapidly expanding					
industries.		industries.					

	Value stocks are generally characterised by low stock valuations				
Equity Australia Mid/Small Value	(low price ratios and high dividend yields) and low growth rates				
, ,	(low growth rates for earnings, sales, book value, and cash flow).				
Global Fixed Income & Bonds					
	Invest in foreign government and corporate debt, with terms to				
	maturity generally greater than one year. The average credit				
Bond- Global	quality of the fund is typically 'A –' or above, as rated by a				
	recognised ratings agency.				
	These consist of both government and corporate debt, with terms				
	to maturity generally greater than one year. A small portion may				
	also be invested in cash or cash-like securities to hedge currency				
Bond- Global/Australia	risks. At least 25% of the portfolio invested in Australian Bonds is				
	required.				
Global Shares – Large Cap					
Stocks in the top 70% of the capitalisation of th	e equities market are defined as large-cap.				
	The portfolio is not defined by an exposure to a single sector or				
Equity World Large Blend	region. The blend style is assigned to portfolios where neither				
	growth nor value characterised stocks predominate.				
	Growth stocks are generally characterised by high growth				
	expectations (high growth rates for earnings, sales, book value, and				
Equity World Large Growth	cash flow) and high valuations (high price ratios and low dividend				
	yields). Most portfolios focus on companies in rapidly expanding				
	industries.				
	Value stocks are generally characterised by low stock valuations				
Equity World Large Value	(low price ratios and high dividend yields) and low growth rates				
	(low growth rates for earnings, sales, book value, and cash flow).				
Australian Property					
	Funds invest almost exclusively in Australian listed property trusts.				
	This may be either completely in their own right or through				
Australian Property	property syndicates. At least 75% of the portfolio is invested in				
	listed property, with a smaller component in direct property and/or				
	cash.				
Source: Morningstar Category Definitions,					
https://corporate.morningstar.com/au/docum	https://corporate.morningstar.com/au/documents/MethodologyDocuments/MethodologyPapers/CategoryDefinitionsA				
ustralia.pdf					

How are the Star Ratings Calculated?

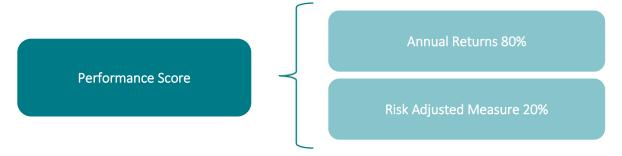
Each eligible Managed Fund reviewed is awarded points for its performance and the array of features attached to the fund. Points are aggregated to achieve performance score and feature score.

To arrive at the total score, Canstar applies a weight against the performance score and the feature score. The weights reflect the relative importance of performance and features in determining the products offering outstanding value. This method can be summarised as:



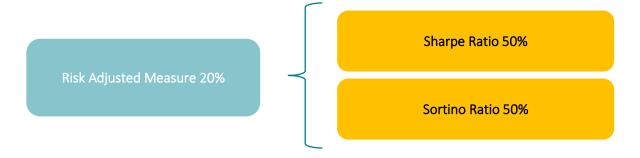
Performance Score (80%)

The performance score is made up of two components, an annual return score and a risk adjusted measure score. The performance score can be summarised as:



Annual returns are calculated using the annual investment returns of a fund over the most recent five year period, with equal weight placed on each year. The fund with the highest annual return is allocated the maximum score, with all remaining funds within the profile scored against it. Investment returns are net of all fund fees and accrued tax.

The Risk Adjusted measure is made up of two equally weighted components, Sharpe ratio and Sortino ratio.



	Description
Sharpe Ratio	A measure of a funds excess return relative to the total variability of the fund.
A measure of a funds excess return relative to the total downside variability of the fund. A measure of a funds excess return relative to the total downside variability of the fund.	

Note that these movements in value of an investment are not realized as gains or losses until funds are accessed.

Feature Score (20%)

The feature score takes into account a number of features within four different categories, with individual features allocated points and each category, and subcategory, assigned a weighting. The fund with the highest feature score is allocated the maximum score, with all remaining products within the profile scored against it.

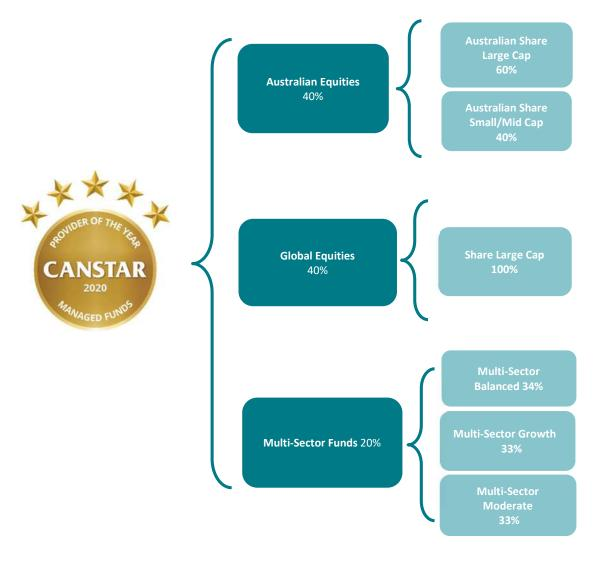
Category/Subcategory	Weight
Opening	35%
Application	30%
Payment	70%
Investment Flexibility	20%
Investment Options	50%
Distribution	50%
Support	25%
Closing	20%

How are the Canstar Managed Funds Awards Calculated?

Canstar Provider of the Year Award

Canstar recognises providers that perform well across a variety of different asset classes and profiles. The Canstar Managed Funds Provider of the Year is awarded based on the weighted score of a provider's top performing funds across the assets classes and profiles outlined below. The weights are determined for asset classes and profiles based on the relative importance of each.

The weight placed on each asset class and profile is as follows:



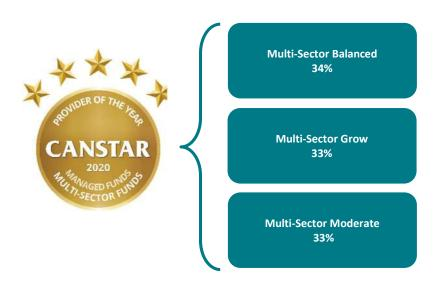
Australian Equities Provider of the Year

Canstar recognises Providers that perform well across Australian Equities collectively leading to the delivery of outstanding value to customers. The Canstar Australian Equities Provider of the Year is awarded based on the weighted score of a provider's top performing funds within both "Australian Shares Large Cap" and "Australian Shares Mid to Small Cap". The weights are determined for asset classes and profiles based on the relative importance of each in providing outstanding value for customers.



Multi-Sector Funds Fund of the Year

Canstar recognises funds that perform well across Multi-Sector Funds collectively leading to the delivery of outstanding value to customers. The Canstar Multi-Sector Funds Provider of the Year is awarded based on the weighted score of a provider's top performing funds within Multi-Sector Growth, Multi-Sector Balanced and Multi-Sector Moderate. The weights are determined for asset classes and profiles based on the relative importance of each in providing outstanding value for customers.



What additional rules are applied to Canstar Managed Fund Star Ratings?

An additional overlay is applied by Canstar which examines a fund's performance over the past five years for signs of persistent underperformance. Compared to other funds within our prescribed profiles, funds that have consistently underperformed across the majority of the past five years (i.e. investment returns reside in the bottom quartile in four out of five years) achieve no more than a three-star rating. Additionally, when compared to other funds within our prescribed profiles, four-star rated funds that have consistently overperformed across the majority of the past five years (i.e. investment returns reside in the top quartile in four out of five years) achieve a five-star rating.

Does Canstar rate all products available in the market?

Canstar endeavours to include the majority of product providers in the market and to compare the product features most relevant to consumers. However, this process is not always possible and it may be that not every product in the market is included in the rating nor every feature compared that is relevant to specific consumers.

How often are products reviewed for awards or star ratings purposes?

All ratings are fully recalculated every twelve months based on the latest product offerings within the market. Additionally, Canstar monitors product changes on an ongoing basis. Star Rating and award results are published in a variety of mediums (newspapers, magazines, television, websites, etc).

Does Canstar rate other product areas?

Canstar researches, compares and rates the suite of banking, wealth and insurance products listed below. These star ratings and awards use similar methodologies to guarantee quality, consistency and transparency. Results are freely available to consumers who use the star ratings as a guide to product excellence. The use of similar star ratings logos also builds consumer recognition of quality products across all categories. Please access the Canstar website at www.canstar.com.au if you would like to view the latest Star Ratings reports of interest.



- Account Based Pensions
- Agribusiness
- Business Banking
- Car Insurance
- Car Loans
- Credit Cards
- Deposit Accounts
- Direct Life Insurance
- First Home Buyer

- Health Insurance
- Home & ContentsHome Loans
- Landlord Insurance
- Managed Investments
- Margin Lending
- Online Banking
- Online Share Trading
- Package Banking

- Personal Loans
- Pet Insurance Reward Programs
- Superannuation
- Term Deposits
- Travel Credit & Debit Cards
- Travel Insurance
- Travel Money Cards
- Youth Banking

COMPLIANCE DISCLOSURE and LIABILITY DISCLAIMER

To the extent that the information in this report constitutes general advice, this advice has been prepared by Canstar Research Pty Ltd A.C.N. 114 422 909 Australian Financial Services Licence ("AFSL") and Australian Credit Licence number ("ACL") 437917 ("Canstar"). The information has been prepared without taking into account your individual investment objectives, financial circumstances or needs. Before you decide whether or not to acquire a particular financial product you should assess whether it is appropriate for you in the light of your own personal circumstances, having regard to your own objectives, financial situation and needs. You may wish to obtain financial advice from a suitably qualified adviser before making any decision to acquire a financial product. Canstar provides information about credit products. It is not a credit provider and in giving you information it is not making any suggestion or recommendation to you about a particular credit product. Please refer to Canstar's FSG for more information.

The information in this report must not be copied or otherwise reproduced, repackaged, further transmitted, transferred, disseminated, redistributed or resold, or stored for subsequent use for any purpose, in whole or in part, in any form or manner or by means whatsoever, by any person without Canstar's prior written consent. All information obtained by Canstar from external sources is believed to be accurate and reliable. Under no circumstances shall Canstar have any liability to any person or entity due to error (negligence or otherwise) or other circumstances or contingency within or outside the control of Canstar or any of its directors, officers, employees or agents in connection with the procurement, collection, compilation, analysis, interpretation, communication, publication, or delivery of any such information.

The ratings and awards results do not include all providers and may not compare all features relevant to you. The rating or award is only one factor to take into account when considering these products. Canstar acknowledges that past performance is not a reliable indicator of future performance.

The word "CANSTAR", the gold star in a circle logo (with or without surmounting stars), "Be Canstar Sure", the word "WEALTHBRICKS" and versions of the foregoing are trademarks or registered trademarks of Canstar Pty Ltd A.C.N. 053 646 165. Reference to third party products, services or other information by trade name, trademark or otherwise does not constitute or imply endorsement, sponsorship or recommendation of Canstar by the respective trademark owner.

Copyright 2019 Canstar Research Pty Ltd A.C.N. 114 422 909.